

Reason FOR REFORM

What's your reason for **immigration reform?**

Select a state below to share the #ReasonForReform message online!

Alabama Alaska Arizona Arkansas California Colorado Connecticut Delaware Florida Georgia Hawaii

Idaho Illinois Indiana Iowa Kansas Kentucky Louisiana Maine Maryland Massachusetts Michigan Minnesota Mississippi Missouri Montana Nebraska Nevada New Hampshire New Jersey New Mexico New York North Carolina North Dakota Ohio Oklahoma Oregon Pennsylvania Rhode Island South Carolina South Dakota Tennessee Texas Utah

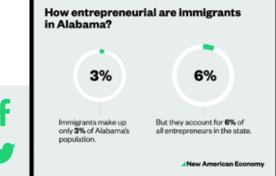
Vermont Virginia Washington Washington, D.C. West Virginia Wisconsin Wyoming

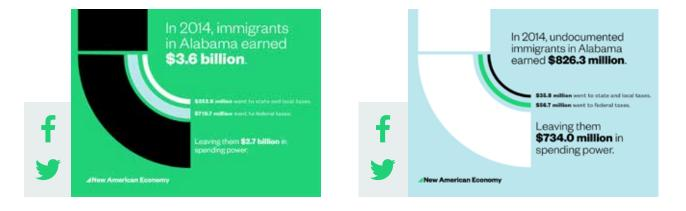
QUICK TIP: Click the tweets to auto-fill your message in Twitter!



Alabama's #ReasonForReform





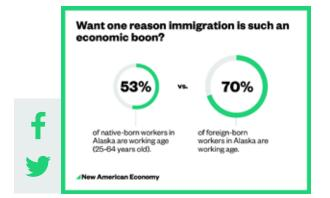


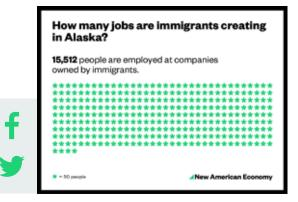
Additional Tweets

Immigrants make up 3% of AL's population, but they account for 6% of all entrepreneurs in the state. #ReasonForReform ¥ Q: How many jobs are immigrants creating in AL? A: 37,125 people work at companies owned by immigrants in AL. #ReasonForReform **Y** Immigrants in AL paid \$972.3 million in taxes in 2014, leaving them \$2.7 billion in spending power to drive the economy. #ReasonForReform

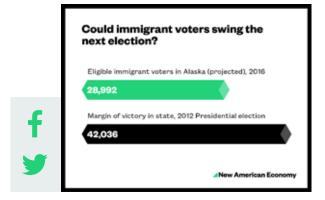


Alaska's #ReasonForReform







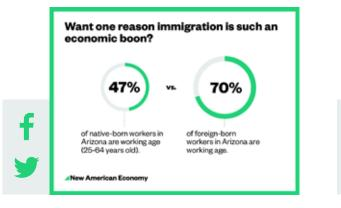


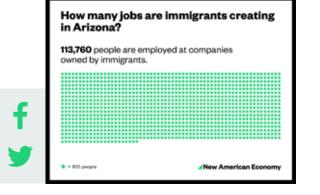
Additional Tweets

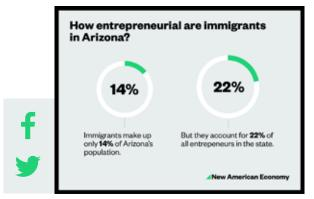
There are 2,993 immigrant entrepreneurs in AK. They make up 8% of all entrepreneurs in the state overall. #ReasonForReform ¥ Q: How many jobs are immigrants creating in AK & WY? A: 15,512 people work at companies owned by immigrants in AK & WY. #ReasonForReform **Y** Immigrants in AK paid \$436.4 million in taxes in 2014, leaving them \$1.4 billion in spending power to drive the economy. #ReasonForReform **Y**

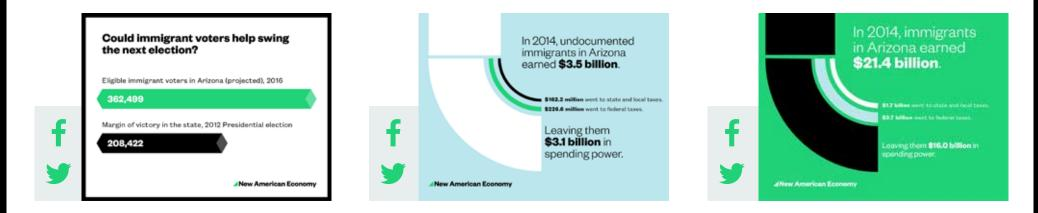


Arizona's #ReasonForReform









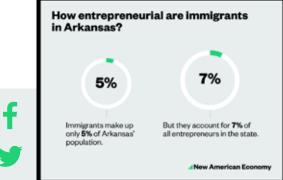
Additional Tweets

Immigrants make up 14% of AZ's population, but they account for 22% of all entrepreneurs in the state. #ReasonForReform **Y** Q: How many jobs are immigrants creating in AZ? A: 113,760 people work at companies owned by immigrants in AZ. #ReasonForReform ¥ Immigrants in AZ paid \$5.4 billion in taxes in 2014, leaving them \$16 billion in spending power to drive the economy. #ReasonForReform >



Arkansas' #ReasonForReform





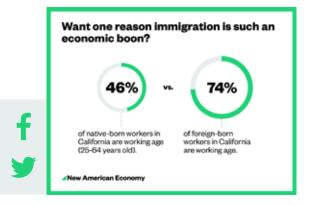


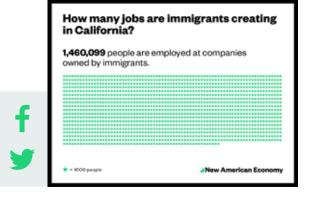
Additional Tweets

Immigrants make up 5% of AR's population, but they account for 7% of all entrepreneurs in the state. #ReasonForReform **y** Q: How many jobs are immigrants creating in AR? A: 17,367 people work at companies owned by immigrants in AR. #ReasonForReform **Y** Immigrants in AR paid \$905.5 million in taxes in 2014, leaving them \$2.3 billion in spending power to drive the economy. #ReasonForReform **Y**




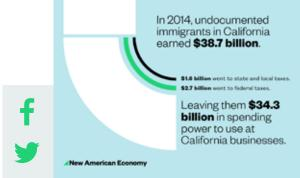
California's #ReasonForReform









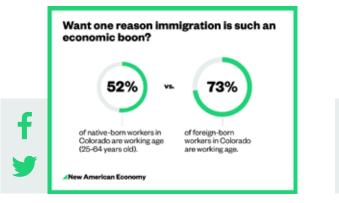


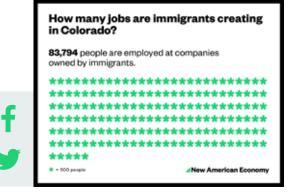
Additional Tweets

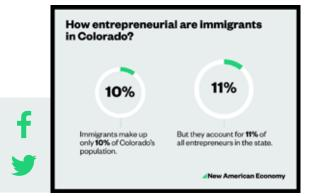
Immigrants make up 27% of CA's population, but they account for 38% of all entrepreneurs in the state. #ReasonForReform **Y** Q: How many jobs are immigrants creating in CA? A: 1,460,099 people work at companies owned by immigrants in CA. #ReasonForReform **Y** Immigrants in CA paid \$82.9 billion in taxes in 2014, leaving them \$238.7 billion in spending power to drive the economy. #ReasonForReform **Y**




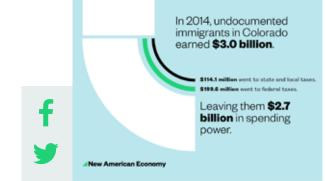
Colorado's #ReasonForReform









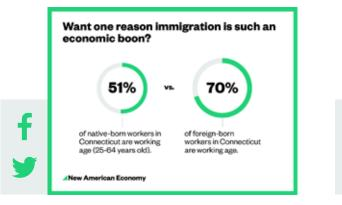


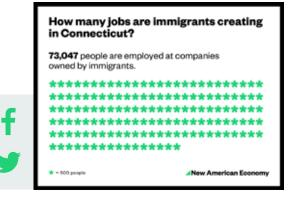
Additional Tweets

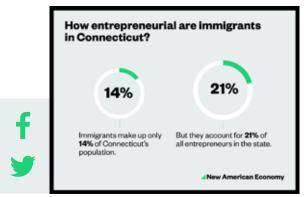
Immigrants make up 10% of CO's population, but they account for 11% of all entrepreneurs in the state. #ReasonForReform ¥ Q: How many jobs are immigrants creating in CO? A: 83,794 people work at companies owned by immigrants in CO. #ReasonForReform ¥ Immigrants in CO paid \$3.3 billion in taxes in 2014, leaving them \$10.8 billion in spending power to drive the economy. #ReasonForReform **Y**




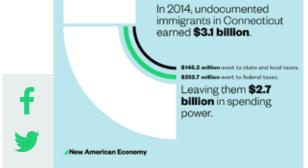
Connecticut's #ReasonForReform









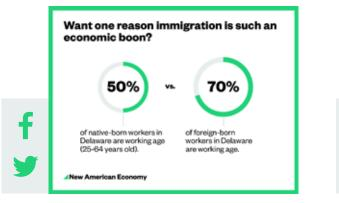


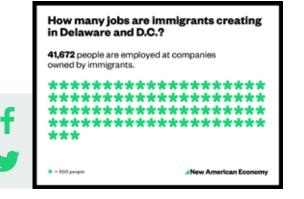
Additional Tweets

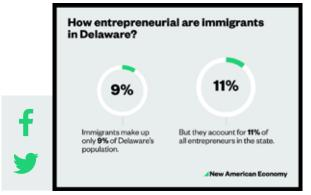
Immigrants make up 14% of CT's population, but they account for 21% of all entrepreneurs in the state. #ReasonForReform ¥ Q: How many jobs are immigrants creating in CT? A: 73,047 people work at companies owned by immigrants in CT. #ReasonForReform ¥ Immigrants in CT paid \$5.1 billion in taxes in 2014, leaving them \$13.8 billion in spending power to drive the economy. #ReasonForReform **Y**

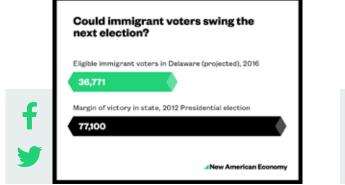


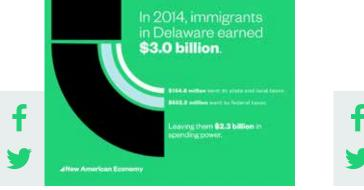
Delaware's #ReasonForReform

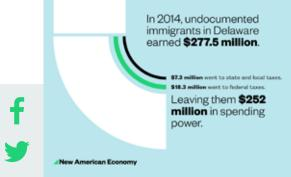










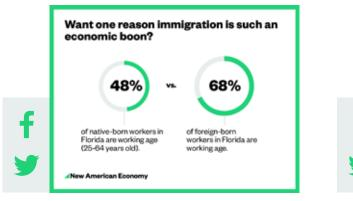


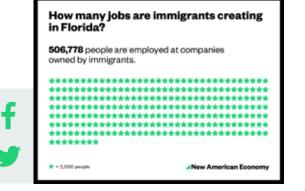
Additional Tweets

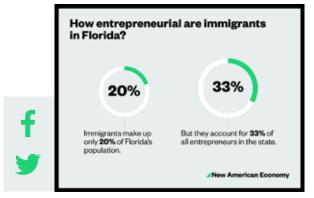
Immigrants make up 9% of DE's population, but they account for 11% of all entrepreneurs in the state. #ReasonForReform ¥ Q: How many jobs are immigrants creating in DE? A: 41,672 people work at companies owned by immigrants in DE. #ReasonForReform **Y** Immigrants in DE paid \$706.8 million in taxes in 2014, leaving them \$2.3 billion in spending power to drive the economy. #ReasonForReform **Y**

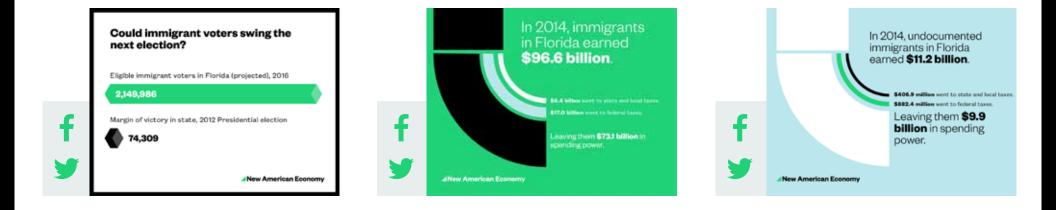


Florida's #ReasonForReform







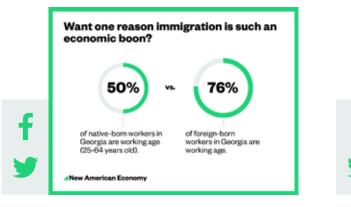


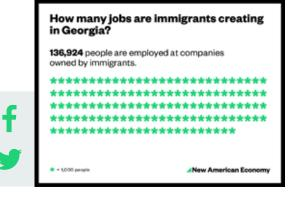
Additional Tweets

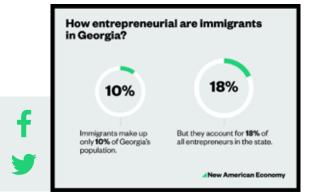
Immigrants make up 20% of FL's population, but they account for 33% of all entrepreneurs in the state. #ReasonForReform **Y** Q: How many jobs are immigrants creating in FL? A: 506,778 people work at companies owned by immigrants in FL. #ReasonForReform ¥ Immigrants in FL paid \$23.4 billion in taxes in 2014, leaving them \$73.1 billion in spending power to drive the economy. #ReasonForReform **Y**

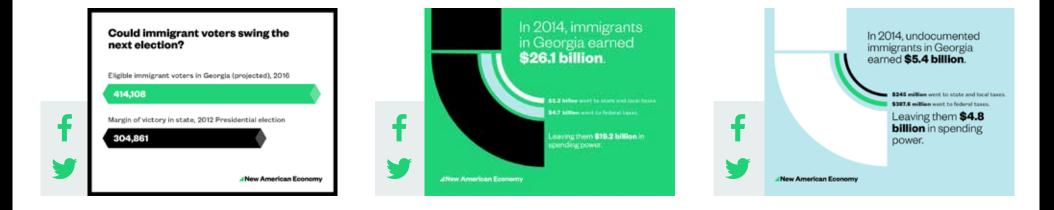


Georgia's #ReasonForReform







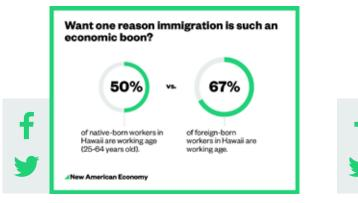


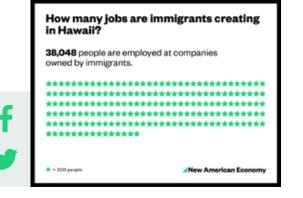
Additional Tweets

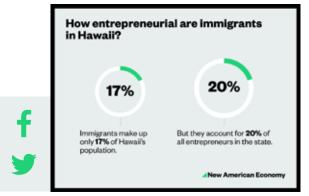
Immigrants make up 10% of GA's population, but they account for 18% of all entrepreneurs in the state. #ReasonForReform **y** Q: How many jobs are immigrants creating in GA? A: 136,924 people work at companies owned by immigrants in GA. #ReasonForReform ¥ Immigrants in GA paid \$6.9 billion in taxes in 2014, leaving them \$19.2 billion in spending power to drive the economy. #ReasonForReform **Y**

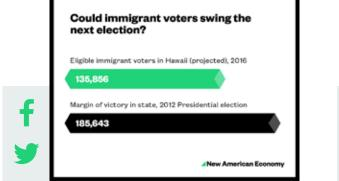


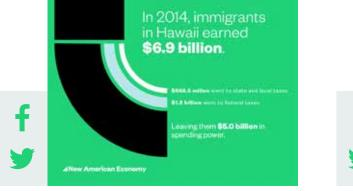
Hawaii's #ReasonForReform

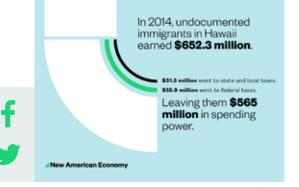










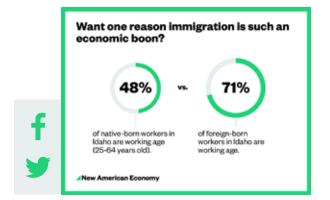


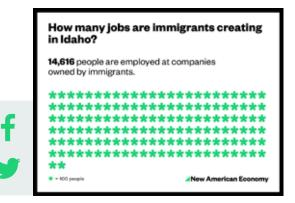
Additional Tweets


Immigrants make up 17% of HI's population, but they account for 20% of all entrepreneurs in the state. #ReasonForReform ¥ Q: How many jobs are immigrants creating in HI? A: 38,048 people work at companies owned by immigrants in HI. #ReasonForReform ¥ Immigrants in HI paid \$1.9 billion in taxes in 2014, leaving them \$5 billion in spending power to drive the economy. #ReasonForReform **Y**

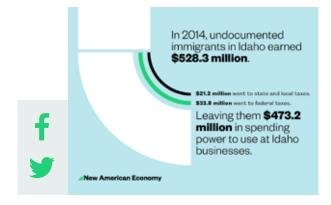


Idaho's #ReasonForReform







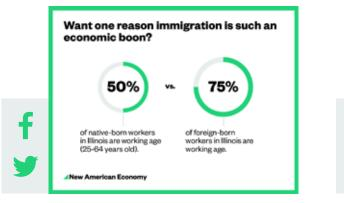


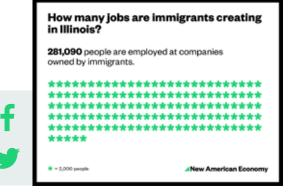
Additional Tweets

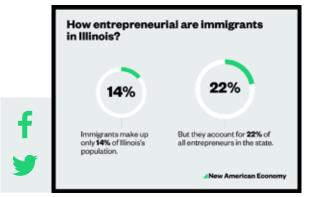
There are 4,221 immigrant entrepreneurs in ID. They make up 5% of all entrepreneurs in the state overall. #ReasonForReform ¥ Q: How many jobs are immigrants creating in ID? A: 14,616 people work at companies owned by immigrants in ID. #ReasonForReform ¥ Immigrants in ID paid \$460.7 million in taxes in 2014, leaving them \$1.5 billion in spending power to drive the economy. #ReasonForReform **Y**

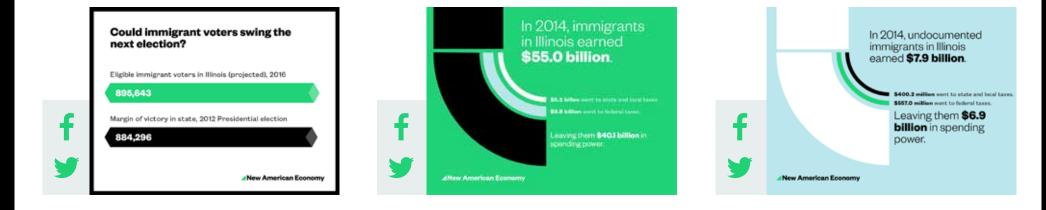


Illinois' #ReasonForReform







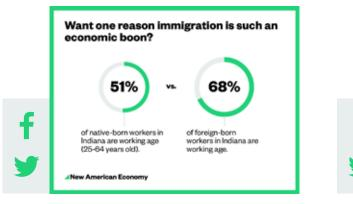


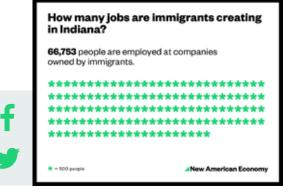
Additional Tweets

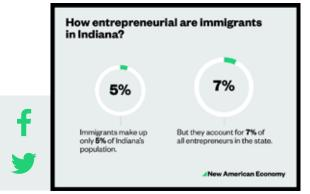
Immigrants make up 13.7% of IL's population, but they account for 22.1% of all entrepreneurs in the state. #ReasonForReform ¥ Q: How many jobs are immigrants creating in IL? A: 281,090 people work at companies owned by immigrants in IL. #ReasonForReform ¥ Immigrants in IL paid \$15 billion in taxes in 2014, leaving them \$40.1 billion in spending power to drive the economy. #ReasonForReform **Y**

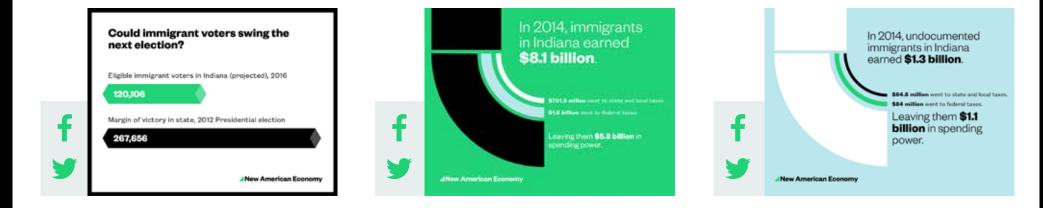


Indiana's #ReasonForReform







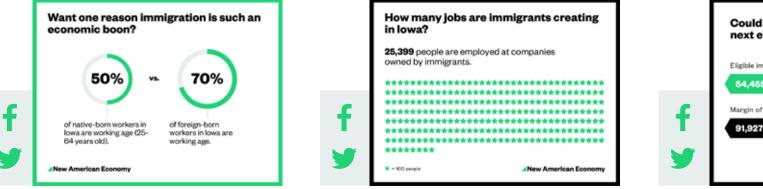


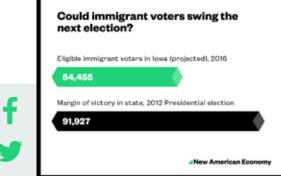
Additional Tweets

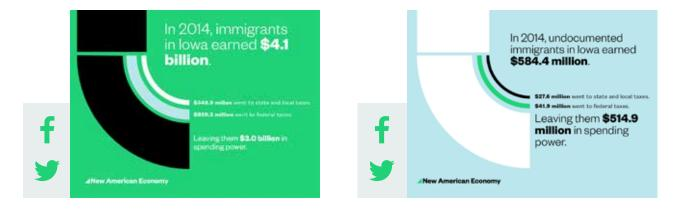
Immigrants make up 5% of IN's population, but they account for 7% of all entrepreneurs in the state. #ReasonForReform **Y** Q: How many jobs are immigrants creating in IN? A: 66,753 people work at companies owned by immigrants in IN. #ReasonForReform ¥ Immigrants in IN paid \$2.3 billion in taxes in 2014, leaving them \$5.8 billion in spending power to drive the economy. #ReasonForReform **Y**



lowa's #ReasonForReform





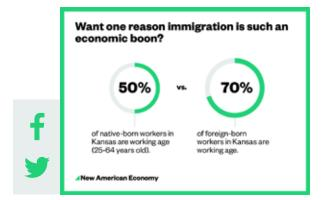


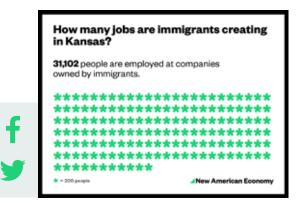
Additional Tweets

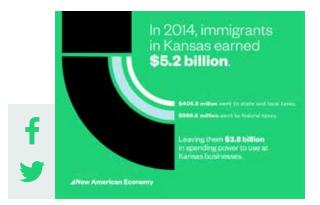
There are 6,070 immigrant entrepreneurs in IA. They make up 4% of all entrepreneurs in the state overall. #ReasonForReform ¥ Q: How many jobs are immigrants creating in IA? A: 25,399 people work at companies owned by immigrants in IA. #ReasonForReform ¥ Immigrants in IA paid \$1.2 billion in taxes in 2014, leaving them \$3 billion in spending power to drive the economy. #ReasonForReform ¥

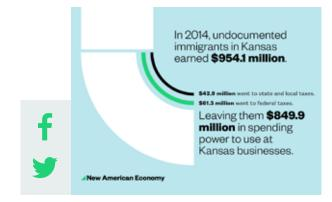


Kansas' #ReasonForReform







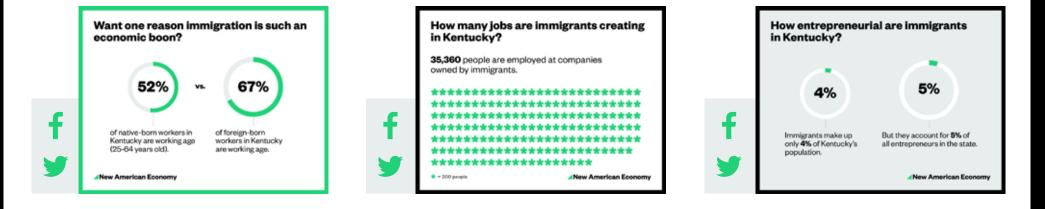


Additional Tweets

There are 6,859 immigrant entrepreneurs in KS. They make up 5% of all entrepreneurs in the state overall. #ReasonForReform ¥ Q: How many jobs are immigrants creating in KS? A: 31,102 people work at companies owned by immigrants in KS. #ReasonForReform **Y** Immigrants in KS paid \$1.4 billion in taxes in 2014, leaving them \$3.8 billion in spending power to drive the economy. #ReasonForReform ¥



Kentucky's #ReasonForReform





Additional Tweets

Immigrants make up 4% of KY's population, but they account for 5% of all entrepreneurs in the state. #ReasonForReform **Y** Q: How many jobs are immigrants creating in KY? A: 35,360 people work at companies owned by immigrants in KY. #ReasonForReform **Y** Immigrants in KY paid \$1 billion in taxes in 2014, leaving them \$2.8 billion in spending power to drive the economy. #ReasonForReform **Y**



Louisiana's #ReasonForReform



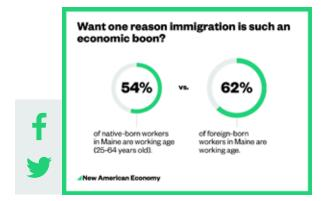


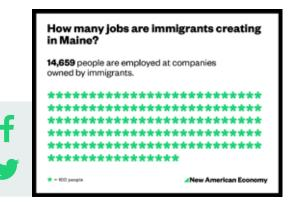
Additional Tweets

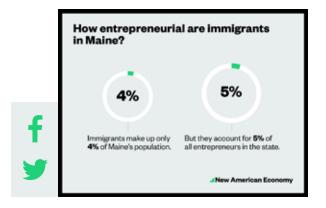
Immigrants make up 4% of Louisiana's population, but they account for 9% of all entrepreneurs in the state. #ReasonForReform **Y** Q: How many jobs are immigrants creating in LA? A: 39,052 people work at companies owned by immigrants in the state. #ReasonForReform **Y** Immigrants in LA paid \$1.4 billion in taxes in 2014, leaving them \$3.6 billion in spending power to drive the economy. #ReasonForReform **Y**

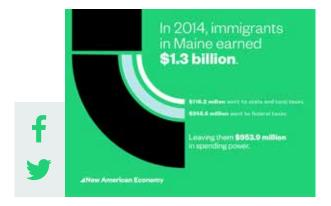


Maine's #ReasonForReform







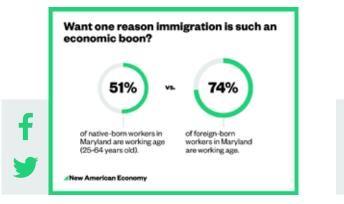


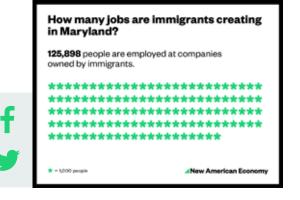
Additional Tweets

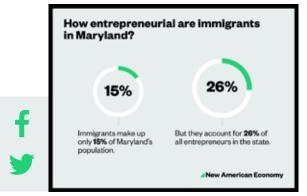
Immigrants make up 4% of ME's population, but they account for 5% of all entrepreneurs in the state. #ReasonForReform ¥ Q: How many jobs are immigrants creating in ME? A: 14,659 people work at companies owned by immigrants in ME. #ReasonForReform **Y** Immigrants in ME paid \$361.7 million in taxes in 2014, leaving them \$953.9 million in spending power to drive the economy. #ReasonForReform **Y**

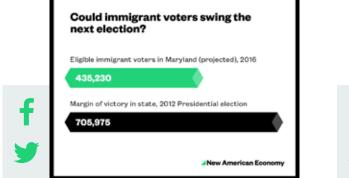


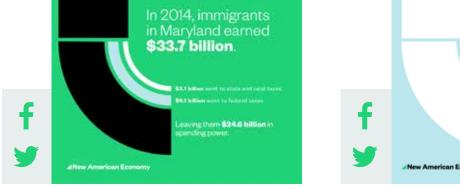
Maryland's #ReasonForReform

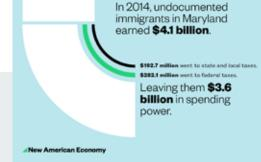










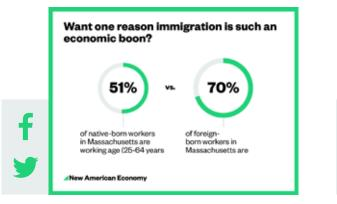


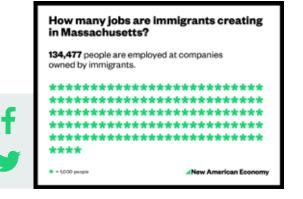
Additional Tweets

Immigrants make up 15% of MD's population, but they account for 26% of all entrepreneurs in the state. #ReasonForReform **y** Q: How many jobs are immigrants creating in MD? A: 125,898 people work at companies owned by immigrants in MD. #ReasonForReform **Y** Immigrants in MD paid \$9.1 billion in taxes in 2014, leaving them \$24.6 billion in spending power to drive the economy. #ReasonForReform **Y**

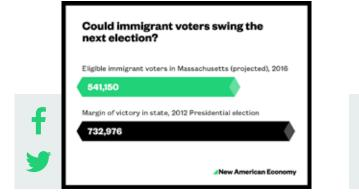



Massachusetts' #ReasonForReform












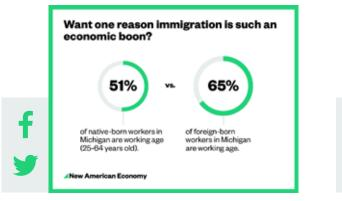


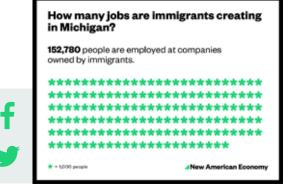
Additional Tweets

Immigrants make up 16% of MA's population, but they account for 21% of all entrepreneurs in the state. #ReasonForReform **y** Q: How many jobs are immigrants creating in MA? A: 134,477 people work at companies owned by immigrants in MA. #ReasonForReform ¥ Immigrants in MA paid \$9.5 billion in taxes in 2014, leaving them \$27.3 billion in spending power to drive the economy. #ReasonForReform **Y**

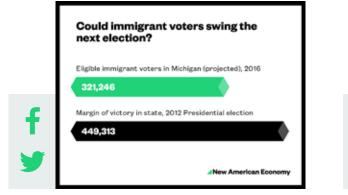


Michigan's #ReasonForReform

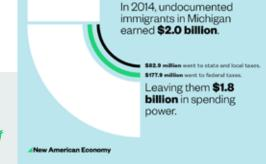










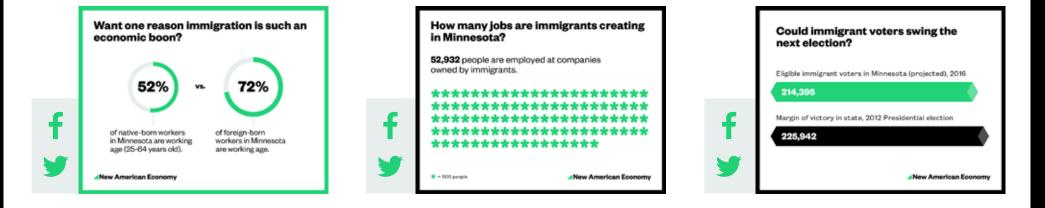


Additional Tweets

Immigrants make up 7% of MI's population, but they account for 8% of all entrepreneurs in the state. #ReasonForReform ¥ Q: How many jobs are immigrants creating in MI? A: 152,780 people work at companies owned by immigrants in MI. #ReasonForReform **Y** Immigrants in MI paid \$5.4 billion in taxes in 2014, leaving them \$14.2 billion in spending power to drive the economy. #ReasonForReform **Y**



Minnesota's #ReasonForReform



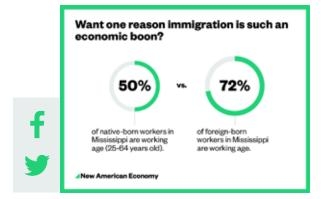


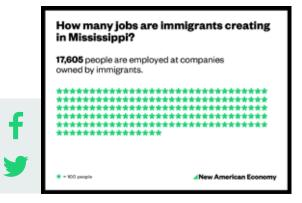
Additional Tweets

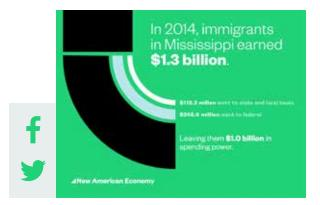
There are 16,244 immigrant entrepreneurs in MN. They make up 6% of all entrepreneurs in the state overall. #ReasonForReform ¥ Q: How many jobs are immigrants creating in MN? A: 52,932 people work at companies owned by immigrants in MN. #ReasonForReform ¥ Immigrants in MN paid \$3.3 billion in taxes in 2014, leaving them \$8.9 billion in spending power to drive the economy. #ReasonForReform **Y**

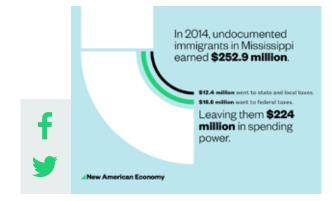


Mississippi's #ReasonForReform










Additional Tweets

Immigrants make up 2% of MS's population, but they account for 5% of all entrepreneurs in the state. #ReasonForReform ¥ Q: How many jobs are immigrants creating in MS? A: 17,605 people work at companies owned by immigrants in MS. #ReasonForReform ¥ Immigrants in MS paid \$357.7 million in taxes in 2014, leaving them \$1 billion in spending power to drive the economy. #ReasonForReform **Y**



Missouri's #ReasonForReform





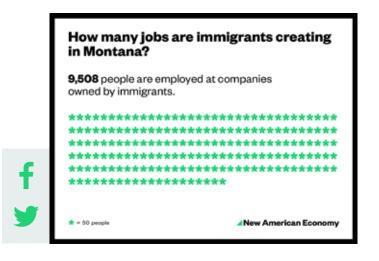
Additional Tweets


Immigrants make up 4% of MO's population, but they account for 6% of all entrepreneurs in the state. #ReasonForReform **Y** Q: How many jobs are immigrants creating in MO? A: 58,916 people work at companies owned by immigrants in MO. #ReasonForReform ¥ Immigrants in MO paid \$1.8 billion in taxes in 2014, leaving them \$4.8 billion in spending power to drive the economy. #ReasonForReform **Y**



Montana's #ReasonForReform





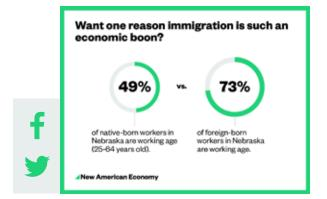


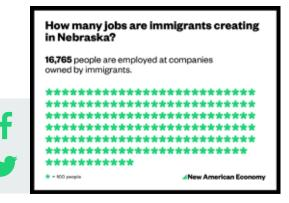
Additional Tweets


There are 1,525 immigrant entrepreneurs in MT. They make up 2% of all entrepreneurs in the state overall. #ReasonForReform ¥ Q: How many jobs are immigrants creating in MT? A: 9,508 people work at companies owned by immigrants in MT. #ReasonForReform ¥ Immigrants in MT paid \$154.7 million in taxes in 2014, leaving them \$474.2 million in spending power to drive the economy. #ReasonForReform **Y**




Nebraska's #ReasonForReform







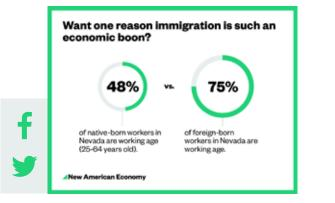


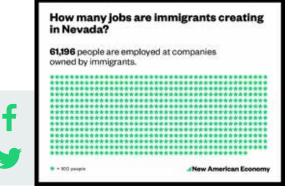
Additional Tweets

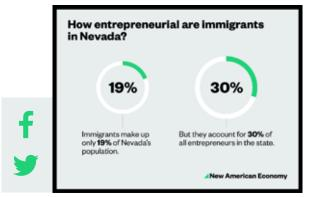
There are 4,939 immigrant entrepreneurs in NE. They make up 5% of all entrepreneurs in the state overall. #ReasonForReform ¥ Q: How many jobs are immigrants creating in NE? A: 16,765 people work at companies owned by immigrants in NE. #ReasonForReform **Y** Immigrants in NE paid \$616.6 million in taxes in 2014, leaving them \$1.9 billion in spending power to drive the economy. #ReasonForReform **Y**

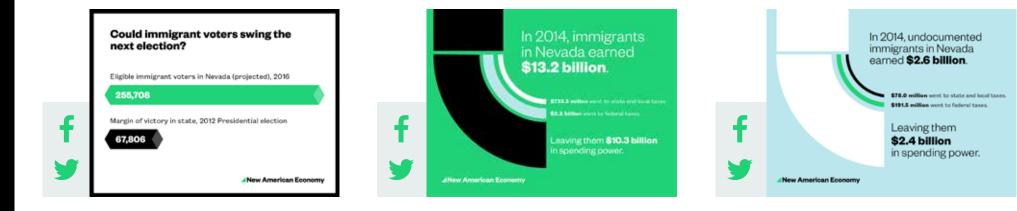


Nevada's #ReasonForReform







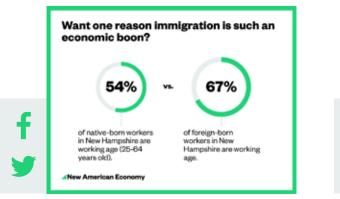


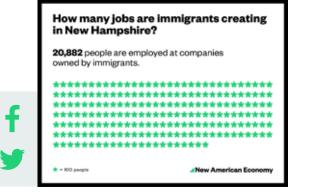
Additional Tweets

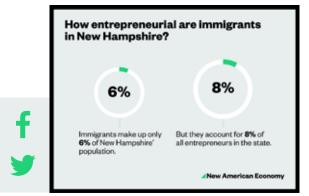
Immigrants make up 19% of NV's population, but they account for 30% of all entrepreneurs in the state. #ReasonForReform **y** Q: How many jobs are immigrants creating in NV? A: 61,196 people work at companies owned by immigrants in NV. #ReasonForReform **Y** Immigrants in NV paid \$2.9 billion in taxes in 2014, leaving them \$10.3 billion in spending power to drive the economy. #ReasonForReform **Y**

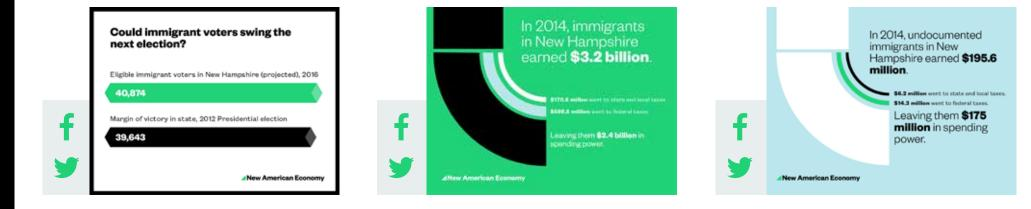


New Hampshire's #ReasonForReform







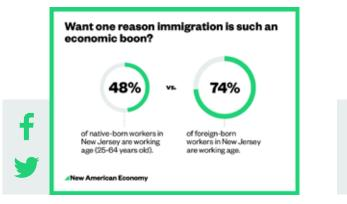


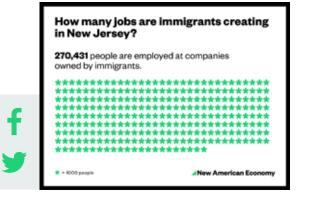
Additional Tweets

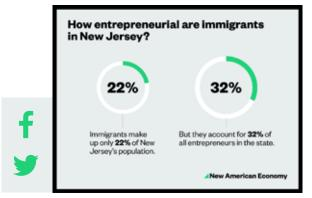
Immigrants make up 6% of NH's population, but they account for 8% of all entrepreneurs in the state. #ReasonForReform ¥ Q: How many jobs are immigrants creating in NH? A: 20,882 people work at companies owned by immigrants in NH. #ReasonForReform ¥ Immigrants in NH paid \$769.1 million in taxes in 2014, leaving them \$2.4 billion in spending power to drive the economy. #ReasonForReform **Y**

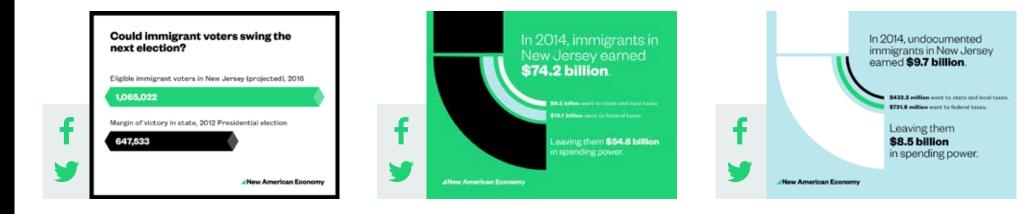


New Jersey's #ReasonForReform







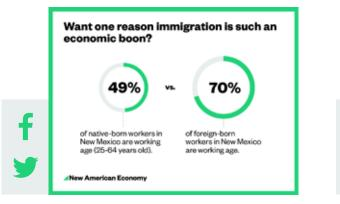


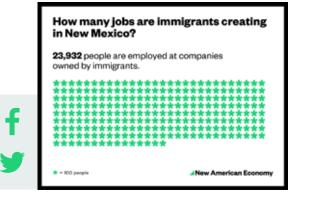
Additional Tweets

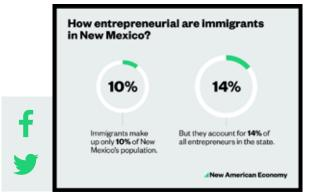
Immigrants make up 22% of NJ's population, but they account for 32% of all entrepreneurs in the state. #ReasonForReform **y** Q: How many jobs are immigrants creating in NJ? A: 270,431 people work at companies owned by immigrants in NJ. #ReasonForReform **Y** Immigrants in NJ paid \$19.6 billion in taxes in 2014, leaving them \$54.6 billion in spending power to drive the economy. #ReasonForReform **Y**

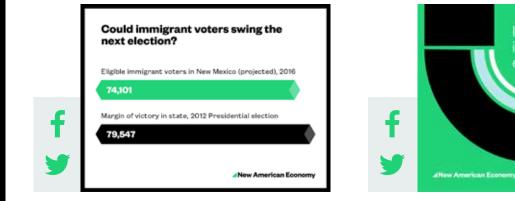



New Mexico's #ReasonForReform









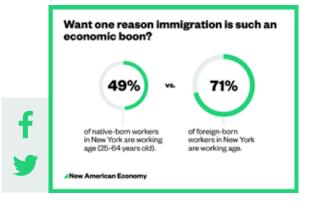


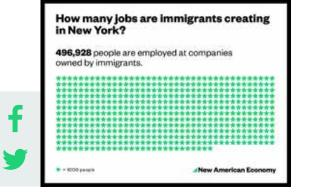
Additional Tweets

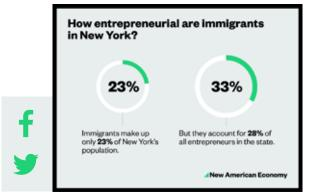
Immigrants make up 10% of NM's population, but they account for 14% of all entrepreneurs in the state. #ReasonForReform **y** Q: How many jobs are immigrants creating in NM? A: 23,932 people work at companies owned by immigrants in NM. #ReasonForReform ¥ Immigrants in NM paid \$1.1 billion in taxes in 2014, leaving them \$3.4 billion in spending power to drive the economy. #ReasonForReform **Y**

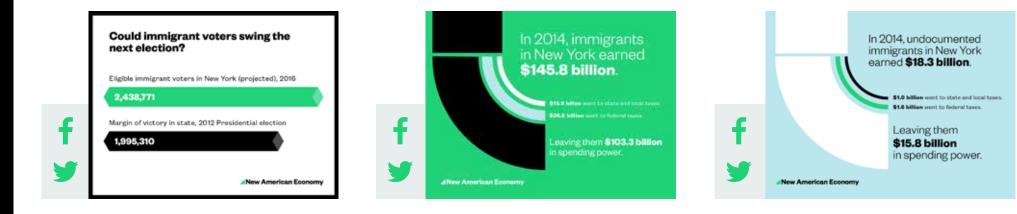


New York's #ReasonForReform







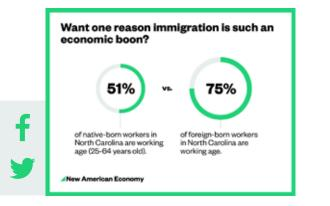


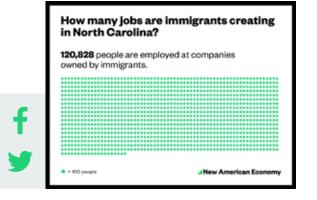
Additional Tweets

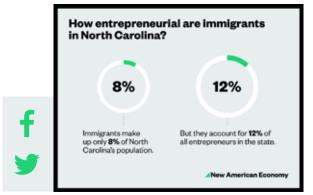
Immigrants make up 23% of NY's population, but they account for 33% of all entrepreneurs in the state. #ReasonForReform **y** Q: How many jobs are immigrants creating in NY? A: 496,928 people work at companies owned by immigrants in NY. #ReasonForReform ¥ Immigrants in NY paid \$42.4 billion in taxes in 2014, leaving them \$103.3 billion in spending power to drive the economy. #ReasonForReform **Y**




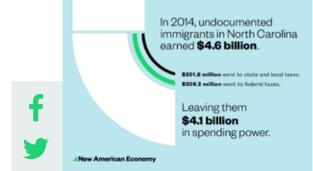
North Carolina's #ReasonForReform









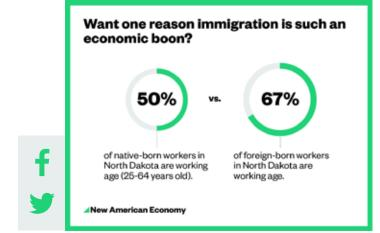


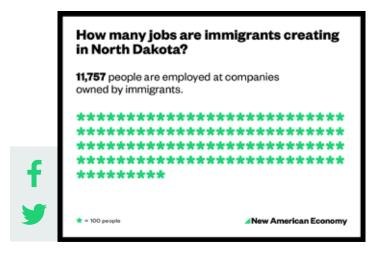
Additional Tweets

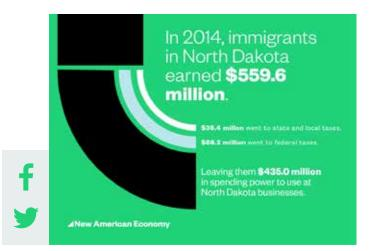
Immigrants make up 8% of NC's population, but they account for 12% of all entrepreneurs in the state. #ReasonForReform ¥ Q: How many jobs are immigrants creating in NC? A: 120,828 people work at companies owned by immigrants in NC. #ReasonForReform **Y** Immigrants in NC paid \$5.1 billion in taxes in 2014, leaving them \$14.2 billion in spending power to drive the economy. #ReasonForReform **Y**



North Dakota's #ReasonForReform





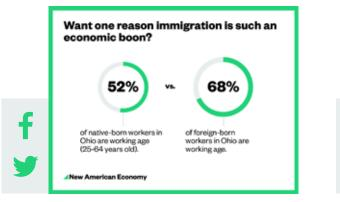


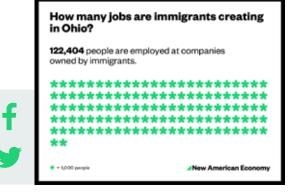
Additional Tweets

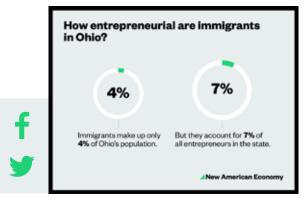
There are 863 immigrant entrepreneurs in ND. They make up 2% of all entrepreneurs in the state overall. #ReasonForReform ¥ Q: How many jobs are immigrants creating in ND? A: 11,757 people work at companies owned by immigrants in ND. #ReasonForReform **Y** Immigrants in ND paid \$124.6 million in taxes in 2014, leaving them \$435 million in spending power to drive the economy. #ReasonForReform **Y**

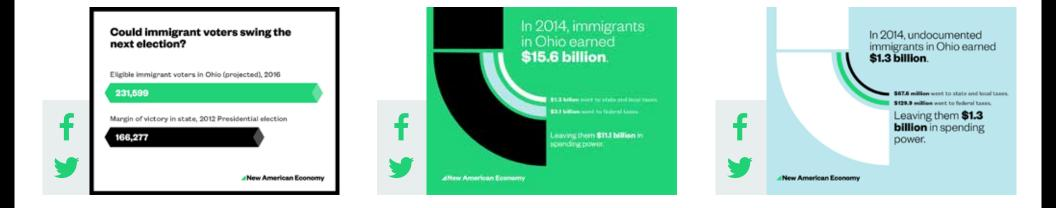


Ohio's #ReasonForReform







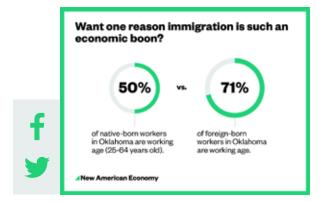


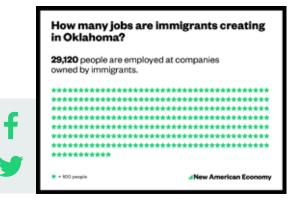
Additional Tweets

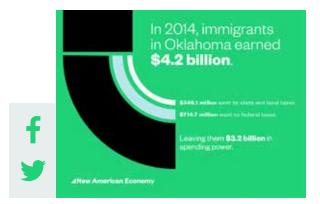
Immigrants make up 4% of OH's population, but they account for 7% of all entrepreneurs in the state. #ReasonForReform ¥ Q: How many jobs are immigrants creating in OH? A: 122,404 people work at companies owned by immigrants in OH. #ReasonForReform ¥ Immigrants in OH paid \$4.5 billion in taxes in 2014, leaving them \$11.1 billion in spending power to drive the economy. #ReasonForReform **Y**

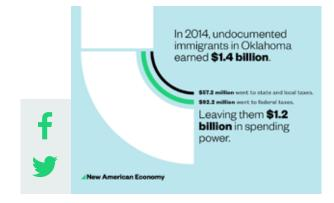


Oklahoma's #ReasonForReform







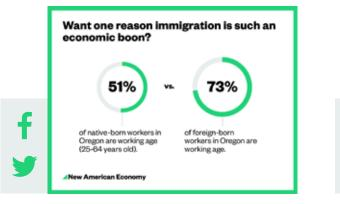


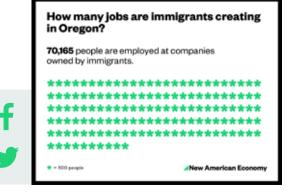
Additional Tweets

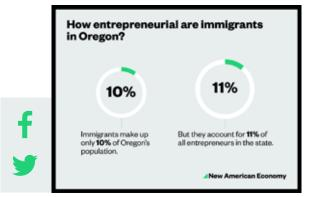
There are 10,012 immigrant entrepreneurs in OK. They make up 6% of all entrepreneurs in the state overall. #ReasonForReform ¥ Q: How many jobs are immigrants creating in OK? A: 29,120 people work at companies owned by immigrants in OK. #ReasonForReform ¥ Immigrants in OK paid \$1.1 billion in taxes in 2014, leaving them \$3.2 billion in spending power to drive the economy. #ReasonForReform **Y**

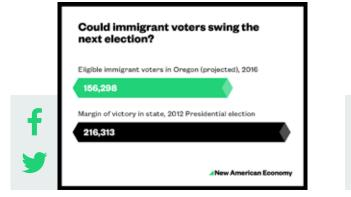



Oregon's #ReasonForReform

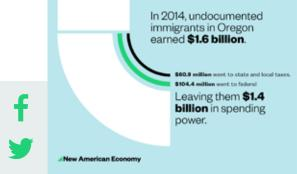










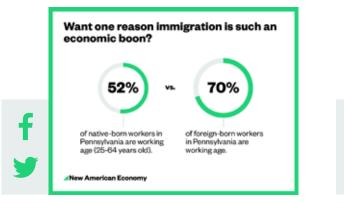


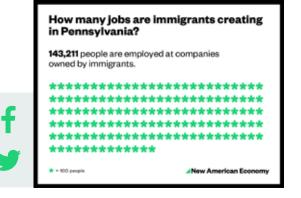
Additional Tweets

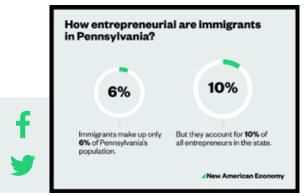
Immigrants make up 10% of OR's population, but they account for 11% of all entrepreneurs in the state. #ReasonForReform ¥ Q: How many jobs are immigrants creating in OR? A: 70,165 people work at companies owned by immigrants in OR. #ReasonForReform **Y** Immigrants in OR paid \$2.5 billion in taxes in 2014, leaving them \$7.4 billion in spending power to drive the economy. #ReasonForReform **Y**

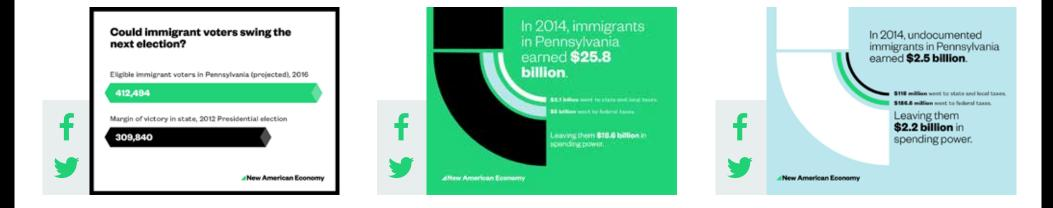


Pennsylvania's #ReasonForReform










Additional Tweets

Immigrants make up 6% of PA's population, but they account for 10% of all entrepreneurs in the state. #ReasonForReform Q: How many jobs are immigrants creating in PA? A: 143,211 people work at companies owned by immigrants in PA. #ReasonForReform **Y** Immigrants in PA paid \$7.2 billion in taxes in 2014, leaving them \$18.6 billion in spending power to drive the economy. #ReasonForReform **Y**



Rhode Island's #ReasonForReform



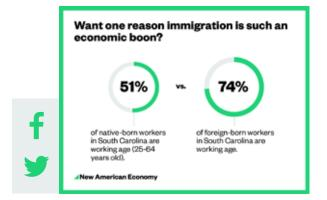


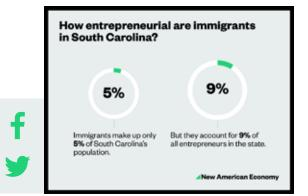
Additional Tweets


There are 5,113 immigrant entrepreneurs in RI. They make up 12% of all entrepreneurs in the state overall. #ReasonForReform ¥ Q: How many jobs are immigrants creating in RI & VT? A: 27,605 people work at companies owned by immigrants in RI & VT. #ReasonForReform **Y** Immigrants in RI paid \$886.2 million in taxes in 2014, leaving them \$2.6 billion in spending power to drive the economy. #ReasonForReform **Y**

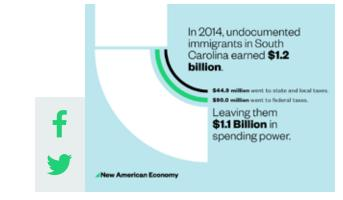


South Carolina's #ReasonForReform







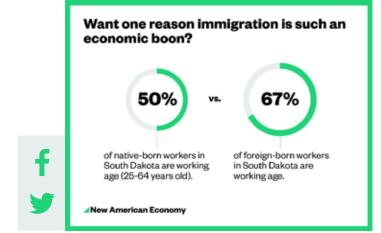


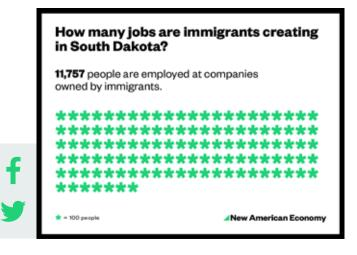
Additional Tweets


Immigrants make up 5% of SC's population, but they account for 9% of all entrepreneurs in the state. #ReasonForReform ¥ Q: How many jobs are immigrants creating in SC? A: 47,098 people work at companies owned by immigrants in SC. #ReasonForReform **Y** Immigrants in SC paid \$1.3 billion in taxes in 2014, leaving them \$4.1 billion in spending power to drive the economy. #ReasonForReform **Y**



South Dakota's #ReasonForReform





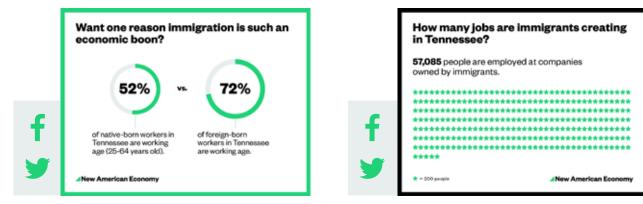


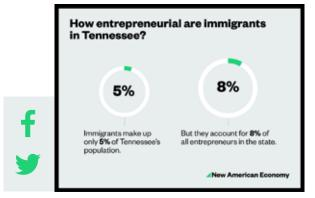
Additional Tweets


There are 871 immigrant entrepreneurs in SD. They make up 2% of all entrepreneurs in the state overall. #ReasonForReform **Y** Q: How many jobs are immigrants creating in SD? A: 11,757 people work at companies owned by immigrants in SD. #ReasonForReform **Y** Immigrants in SD paid \$90.6 million in taxes in 2014, leaving them \$339.1 million in spending power to drive the economy. #ReasonForReform **Y**



Tennessee's #ReasonForReform





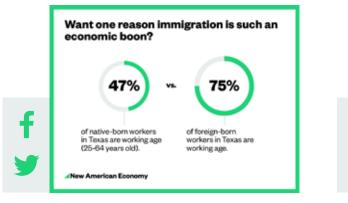


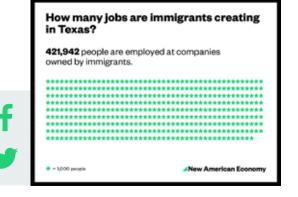
Additional Tweets

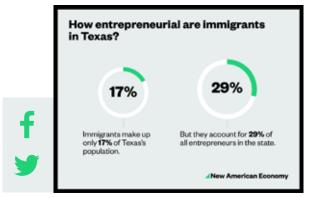
Immigrants make up 5% of TN's population, but they account for 8% of all entrepreneurs in the state. #ReasonForReform ¥ Q: How many jobs are immigrants creating in TN? A: 57,085 people work at companies owned by immigrants in TN. #ReasonForReform **Y** Immigrants in TN paid \$2 billion in taxes in 2014, leaving them \$5.9 billion in spending power to drive the economy. #ReasonForReform **Y**

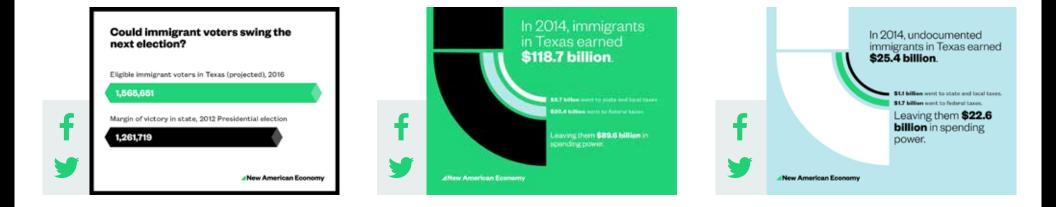


Texas' #ReasonForReform







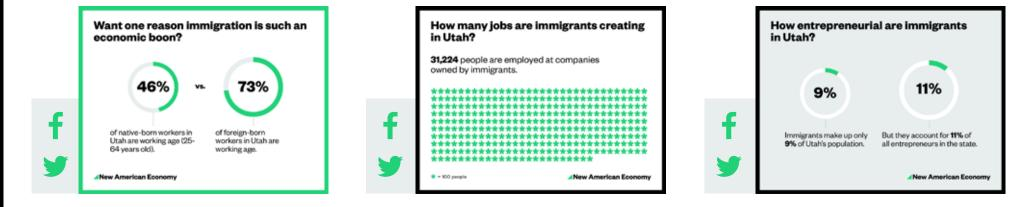


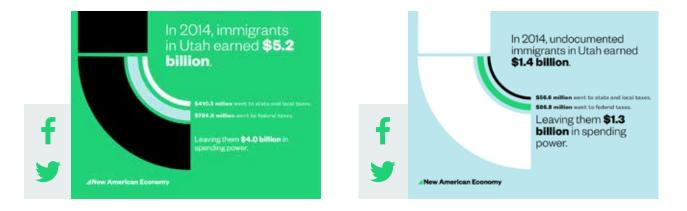
Additional Tweets

Immigrants make up 17% of TX's population, but they account for 29% of all entrepreneurs in the state. #ReasonForReform **y** Q: How many jobs are immigrants creating in TX? A: 421,942 people work at companies owned by immigrants in TX. #ReasonForReform ¥ Immigrants in TX paid \$29.1 billion in taxes in 2014, leaving them \$89.6 billion in spending power to drive the economy. #ReasonForReform **Y**



Utah's #ReasonForReform



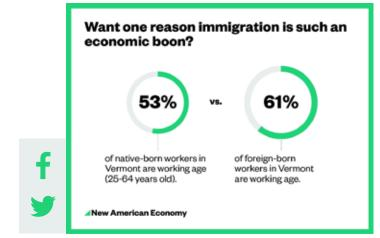


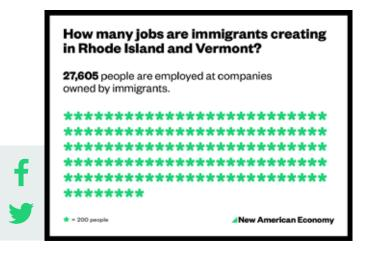
Additional Tweets

Immigrants make up 9% of UT's population, but they account for 11% of all entrepreneurs in the state. #ReasonForReform **Y** Q: How many jobs are immigrants creating in UT? A: 31,224 people work at companies owned by immigrants in UT. #ReasonForReform **Y** Immigrants in UT paid \$1.2 billion in taxes in 2014, leaving them \$4 billion in spending power to drive the economy. #ReasonForReform **Y**



Vermont's #ReasonForReform





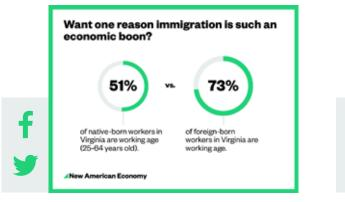


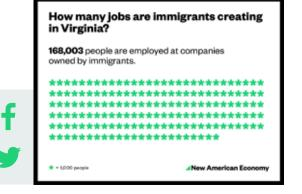
Additional Tweets

There are 1,350 immigrant entrepreneurs in VT. They make up 3% of all entrepreneurs in the state overall. #ReasonForReform **Y** Q: How many jobs are immigrants creating in VT & RI? A: 27,605 people work at companies owned by immigrants in VT & RI. #ReasonForReform **Y** Immigrants in VT paid \$192.3 million in taxes in 2014, leaving them \$462.5 million in spending power to drive the economy. #ReasonForReform >



Virginia's #ReasonForReform







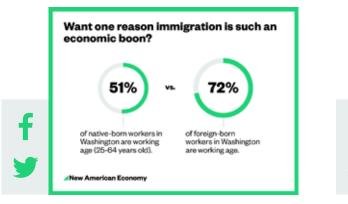


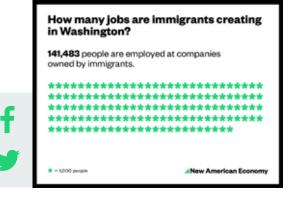
Additional Tweets

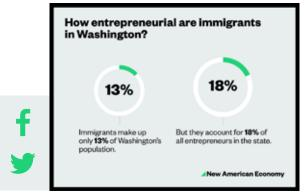
Immigrants make up 12% of VA's population, but they account for 20% of all entrepreneurs in the state. #ReasonForReform **y** Q: How many jobs are immigrants creating in VA? A: 168,003 people work at companies owned by immigrants in VA. #ReasonForReform **Y** Immigrants in VA paid \$9.5 billion in taxes in 2014, leaving them \$27.1 billion in spending power to drive the economy. #ReasonForReform **Y**

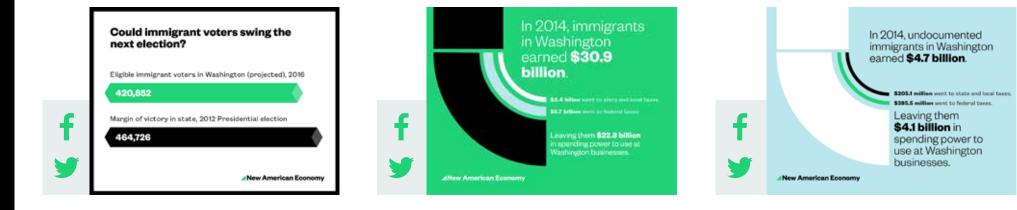


Washington's #ReasonForReform







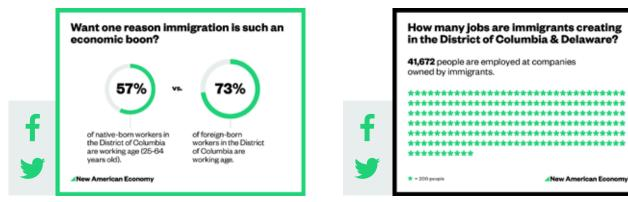


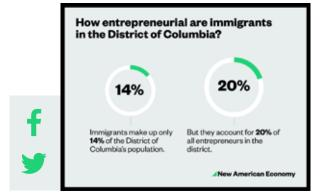
Additional Tweets


Immigrants make up 13% of WA's population, but they account for 18% of all entrepreneurs in the state. #ReasonForReform ¥ Q: How many jobs are immigrants creating in WA? A: 141,483 people work at companies owned by immigrants in WA. #ReasonForReform ¥ Immigrants in WA paid \$8.1 billion in taxes in 2014, leaving them \$22.8 billion in spending power to drive the economy. #ReasonForReform **Y**



Washington, D.C.'s #ReasonForReform







Additional Tweets

Immigrants make up 14% of DC's population, but they account for 20% of all entrepreneurs in the District. #ReasonForReform >

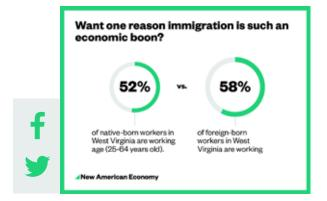
Q: How many jobs are immigrants creating in DC? A: 41,672 people work at companies owned by immigrants in DC. #ReasonForReform 🔰

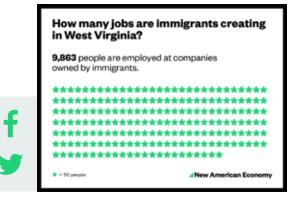
New American Economy

Immigrants in DC paid \$2.4 billion in taxes in 2014, leaving them \$7.4 billion in spending power to drive the economy. #ReasonForReform ¥

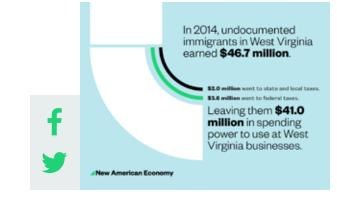


West Virginia's #ReasonForReform







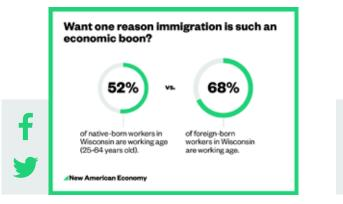


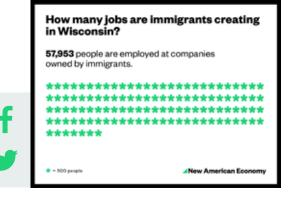
Additional Tweets

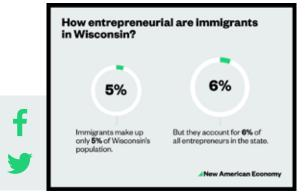
There are 722 immigrant entrepreneurs in WV. They make up 2% of all entrepreneurs in the state overall. #ReasonForReform ¥ Q: How many jobs are immigrants creating in WV? A: 9,863 people work at companies owned by immigrants in WV. #ReasonForReform ¥ Immigrants in WV paid \$176.9 million in taxes in 2014, leaving them \$478.2 million in spending power to drive the economy. #ReasonForReform **Y**

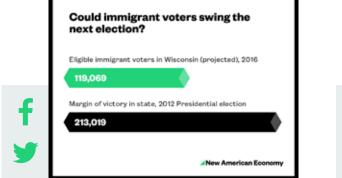


Wisconsin's #ReasonForReform

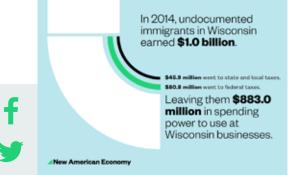










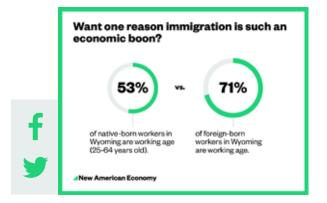


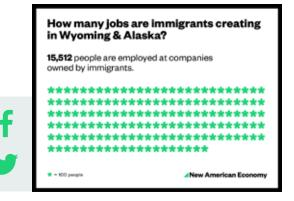
Additional Tweets

Immigrants make up 5% of WI's population, but they account for 6% of all entrepreneurs in the state. #ReasonForReform ¥ Q: How many jobs are immigrants creating in WI? A: 57,953 people work at companies owned by immigrants in WI. #ReasonForReform **Y** Immigrants in WI paid \$2.1 billion in taxes in 2014, leaving them \$5.5 billion in spending power to drive the economy. #ReasonForReform **Y**

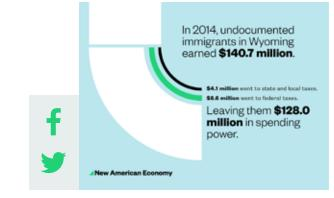


Wyoming's #ReasonForReform









Additional Tweets

There are 647 immigrant entrepreneurs in WY. They make up 2% of all entrepreneurs in the state overall. #ReasonForReform ¥ Q: How many jobs are immigrants creating in WY & AK? A: 15,512 people work at companies owned by immigrants in WY & AK. #ReasonForReform ¥ Immigrants in WY paid \$107.6 million in taxes in 2014, leaving them \$449 million in spending power to drive the economy. #ReasonForReform **Y**