





NEW AMERICANS IN DENVER

A SNAPSHOT OF THE DEMOGRAPHIC AND ECONOMIC CONTRIBUTIONS OF IMMIGRANTS IN THE METROPOLITAN AREA

SPENDING POWER AND TAX CONTRIBUTIONS

Foreign-born households control more than

\$6.9 billion in spending power

and contribute more than

\$673 million

in taxes to state and local budgets.

Immigrant households also contribute more than \$1.2 billion in federal taxes.

Foreign-born households also pay into federal social programs, including Social Security and Medicare. In 2013, we estimate that immigrants contributed

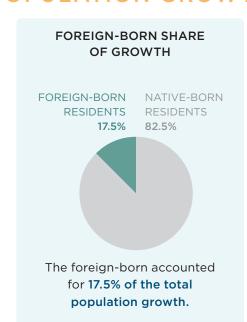
\$1+ billion to Social Security and

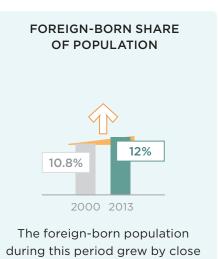
\$256+ million to Medicare.

POPULATION GROWTH

2,696,610 2,196,053 2000 2013

Between 2000 and 2013, the population of the Denver metropolitan area increased by more than 500,000 people, going from 2,196,053 in 2000 to 2,696,610 in 2013.





during this period grew by close to 86,000, an increase of more than 37%. Their share of the area's population grew from 10.8% in 2000 to 12% in 2013.

LABOR MARKET

TOTAL WORKFORCE

12% of the total population are foreign-born

14.2% of the employed population are foreign-born

Immigrants make up a disproportionate share of all employed people in the Denver metro area.

While 12% of the population, they account for 14.2% of the employed population.

HIGH-SKILLED INDUSTRIES

They make up significant shares of the IT (14.7%), and advanced manufacturing (16.8%) industries.





OF THE **ADVANCED**MANUFACTURING INDUSTRY

HEALTHCARE SERVICES

Immigrants are also active in providing healthcare services to the Denver metropolitan region.



12%+
OF HEALTHCARE
SERVICE WORKERS

KEY INDUSTRIES

Foreign-born workers contribute significantly to key industries in Denver where they make up large shares of the workforce. For example, immigrants make up:









ARTS, ENTERTAINMENT,
AND RECREATION

OF WORKERS IN
ACCOMMODATION
AND FOOD SERVICES

HIGH-TECH AND STEM

Foreign-born workers also figure significantly into the high-tech and STEM (Science, Technology, Engineering and Mathematics) workforce. More than **one in four** professional, scientific, or technical service workers is foreign-born.



12.3%
OF ALL
HIGH-TECH
WORKERS



13.2% OF ALL STEM WORKERS

4,427
manufacturing jobs

Immigrants play a large role in the workforce and help companies keep jobs on U.S. soil; over the course of the decade an estimated **4,427 manufacturing jobs** were preserved or created in Denver county due to the influx of immigrants.¹

¹ Vigdor, Jake. "Immigration and the Revival of American Cities," Partnership for a New American Economy and Americas Society/Council of the Americas, September 2013.

ENTREPRENEURSHIP

12% 14%

OF TOTAL OF LABOR FORCE

While immigrants account for 12% of the population and 14% of the labor force, they are 22% of "main street" business owners.

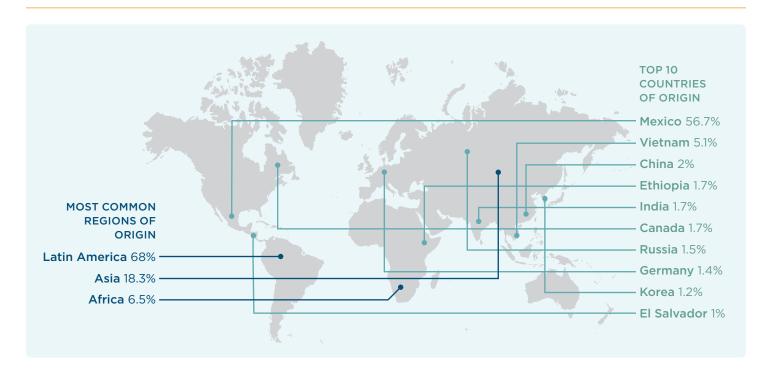
In 2012, immigrant-owned main street businesses alone generated

\$152 million in earnings,

nearly **one-quarter of the total earnings** for this sector.²



A PROFILE OF DENVER'S IMMIGRANTS



² Kallick, David. "Bringing Vitality to Main Street: How Immigrant Small Businesses Help Local Economies Grow," Americas Society/Council of the Americas and Fiscal Policy Institute, January 2015. http://www.as-coa.org/sites/default/files/ImmigrantBusinessReport.pdf. Main street businesses are those fall into the ACS-defined Retail and Accommodations and Food Services sectors, as well as a subset of businesses in the Other Services sectors. For a full list, see Kallick, p. 37.





